The Economic Impact of Gloucestershire's Visitor Economy 2021

Produced on behalf of Cotswold District Council By The South West Research Company Ltd



October 2022

Contents

	Page
Introduction	3
Gloucestershire	5
Cheltenham	26
Cotswold	36
Forest of Dean	46
Gloucester	56
Stroud	66
Tewkesbury	76

Introduction

This report examines the volume and value of tourism and the impact of visitor expenditure on the local economy in Gloucestershire in 2021.

The figures were derived using the Cambridge Economic Impact Model undertaken by The South West Research Company (TSWRC). The model utilises information from national tourism surveys and regionally/locally based data. It distributes regional activity as measured in those surveys to local areas using 'drivers' such as the accommodation stock and occupancy which influence the distribution of tourism activity at local level.

For further information on the Cambridge Model and the terms used in this report please see Appendix 1 which accompanies this report.

For an overview of 2021, including key facts about the economy, weather and key events please see Appendix 2 of this report.

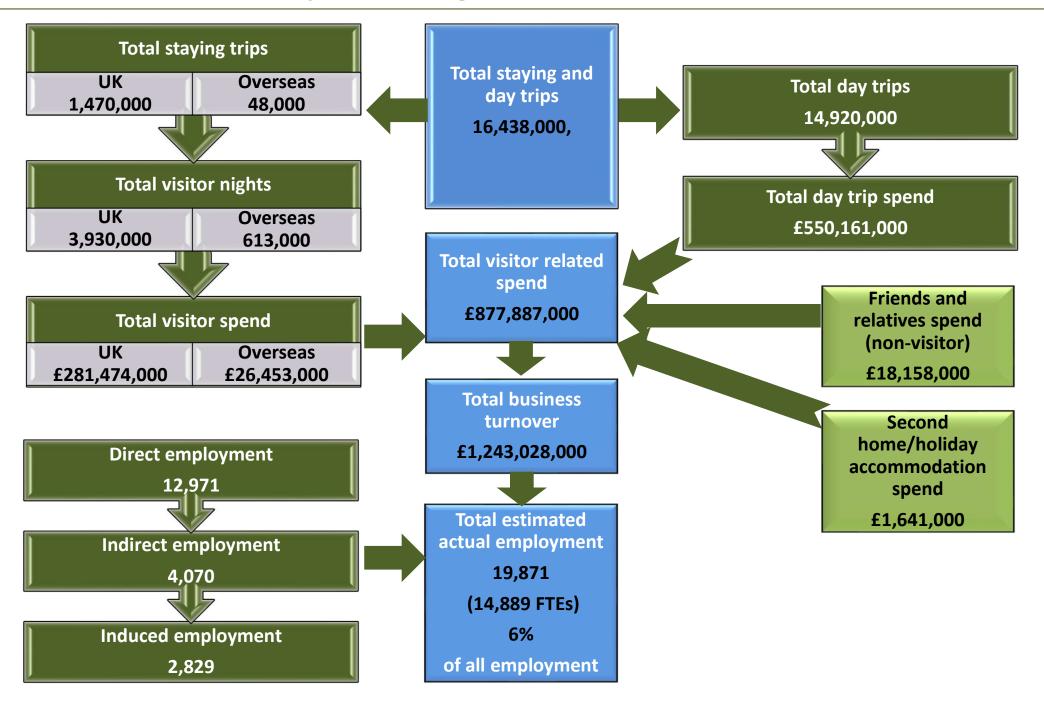
Methodology note

This year's outputs are for the Covid hit year of 2021 and as a result our approach to the project again needed to change. There has been very limited national survey data available for the subject year due to the pandemic and certainly nothing at a regional level or below to date, so as a result 2019 outputs were used as the foundation from which 2021 outputs were estimated.

Covid impact data was gathered by TSWRC from February 2020 onwards which was used alongside other local survey data and national level outputs and forecasts and applied to the 2019 outputs for each area to model the 2021 input data. Once the input data was calculated the Cambridge Model was then used to produce the outputs for 2021 and as such, they are comparable with previous years whilst noting the changes above.

Employment figures show a decrease compared to the 2019 data. However, many more tourism jobs will have been supported by Government support schemes in place in 2021 due to the pandemic e.g. furlough scheme. So the 2021 figure is an estimate of jobs supported by the 2021 visitor spend rather than an actual change in the employment numbers when compared to previous years.

Gloucestershire - Key facts at a glance



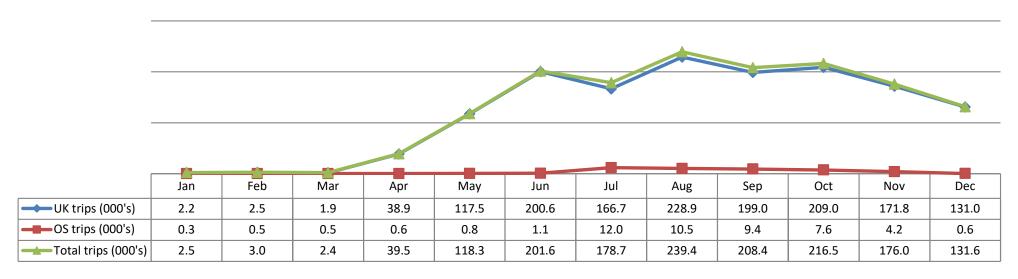
Gloucestershire - Staying visits by accommodation type

Trips	Nights	Spend
528,000	1,054,000	£108,120,000
327,000	1,173,000	£87,920,000
162,000	635,000	£21,618,000
2,000	8,000	£452,000
15,000	36,000	£2,146,000
0	0	£0
22,000	53,000	£3,166,000
25,000	59,000	£3,550,000
22,000	52,000	£3,083,000
365,000	861,000	£51,420,000
1,470,000	3,930,000	£281,474,000
	528,000 327,000 162,000 2,000 15,000 0 22,000 25,000 22,000 365,000	528,000 1,054,000 327,000 1,173,000 162,000 635,000 2,000 8,000 15,000 36,000 0 0 22,000 53,000 22,000 59,000 22,000 52,000 365,000 861,000

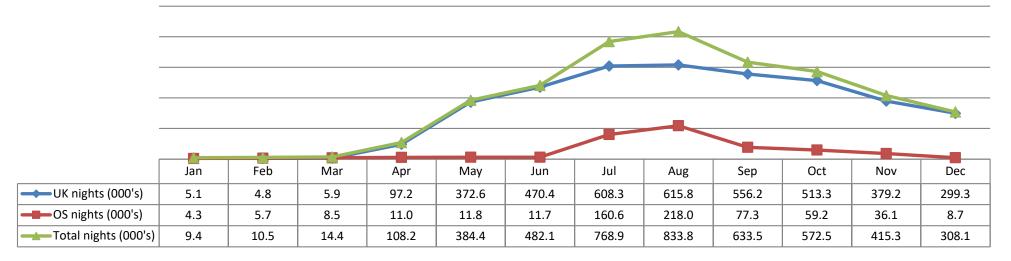
Overseas tourists	Trips	Nights	Spend
Serviced	11,000	53,000	£6,045,000
Self catering	1,000	31,000	£1,508,000
Touring caravans /tents	1,000	7,000	£332,000
Static vans/holiday centres	0	0	£2,000
Group/campus	1,000	58,000	£2,656,000
Paying guest in private homes	1,000	39,000	£1,771,000
Second homes	400	8,000	£490,000
Boat moorings	0	0	£0
Other	2,000	13,000	£1,014,000
Staying with friends and relatives	30,000	403,000	£12,637,000
Total	48,000	613,000	£26,453,000

Gloucestershire - Estimated seasonality of staying visits



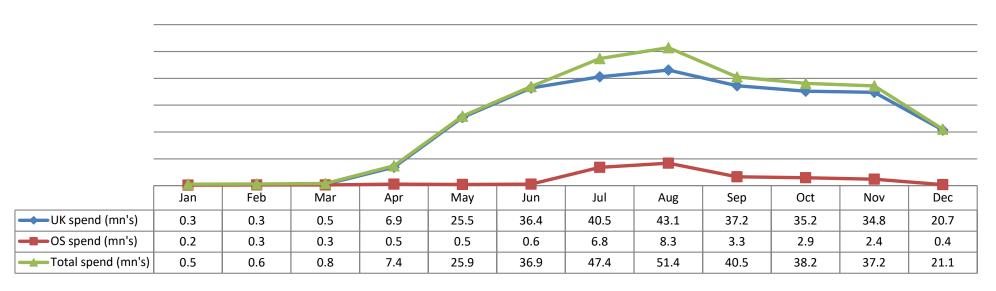


Seasonality - nights



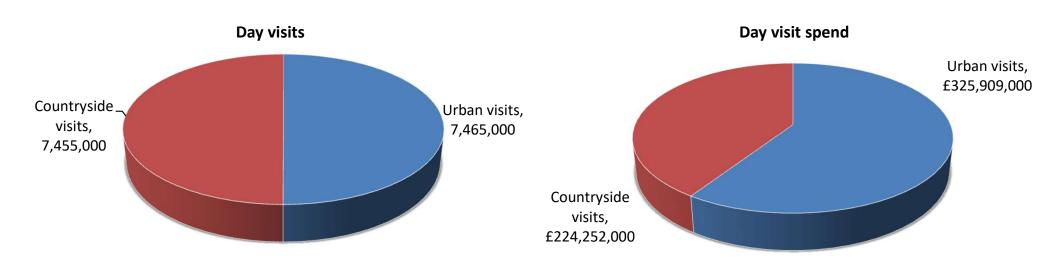
Gloucestershire - Estimated seasonality of staying visits





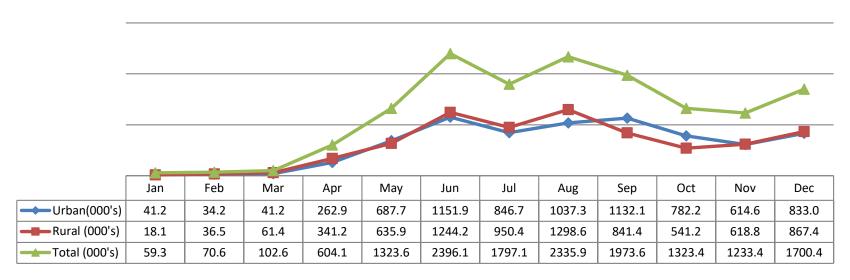
Gloucestershire - Day visits by location

Total day visits	Total day visit spend
14,920,000	£550,161,000

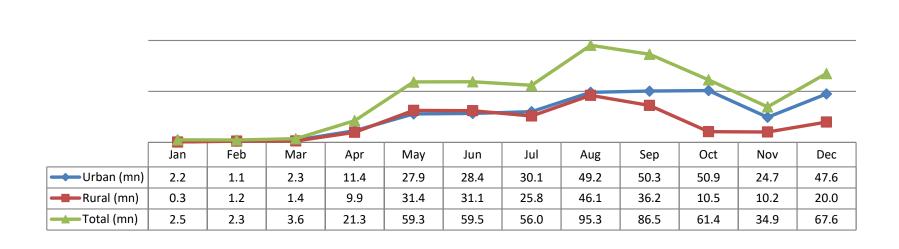


Gloucestershire - Estimated seasonality of day visits

Seasonality - day visits (000's)



Seasonality - day visit spend (millions)



Gloucestershire - Direct visitor expenditure by category

Information on the breakdown of visitor spending is available from the three main tourism and day visitor surveys by type of visitor. The Model divides the expenditure between five sectors:

- Accommodation
- Shopping for gifts, clothes and other goods
- Eating and drinking in restaurants, cafes and inns
- · Entry to attractions, entertainment and hire of goods and services
- · Transport and travel costs including public transport, purchase of fuel and parking

The following pages look at the breakdown of this expenditure and business turnover arising from this expenditure.

By applying the expenditure breakdown to the estimates of visitor spending the Model generates estimates of total spending by the five business sectors. Visitor expenditure in each sector represents additional turnover for businesses in those sectors. However, evidence from national studies suggests that some minor adjustments are required to match visitor spend to business turnover. In particular, some expenditure on food and drink actually takes place in inns and hotels that fall into the accommodation sector and at attractions. The turnover for each business sector has therefore been adjusted to take account of these marginal changes. More significantly, expenditure on travel costs associated with individual trips is as likely to take place at the origin of the trip as it is at the actual destination. It is therefore assumed that only 60% of total travel expenditure accrues to the destination area.

Gloucestershire – Direct visitor expenditure by category



Accommodation

• UK staying visitors

£121,488,000

Overseas staying visitors

£8,101,000

Totals

£129,589,000 (15%)

£235,672,000 (27%)

£316,379,000 (37%)



Shopping

UK staying visitors

£36,101,000

Overseas staying visitors

£7,776,000

Day visitors

£191,795,000



Food & drink

UK staying visitors

£62,736,000

Overseas staying visitors

£5,887,000

Day visitors

£247,756,000



Attractions/entertainment

• UK staying visitors

£23,184,000

Overseas staying visitors

£2,115,000

Day visitors

£53,793,000

£79,092,000 (9%)



Travel

• UK staying visitors

£37,965,000

• Overseas staying visitors

£2,574,000

Day visitors

£56,816,000

£97,355,000 (11%)

Gloucestershire – Other visitor related expenditure by category



Second Homes £616,000



Boats £1,025,000



Visiting friends and relatives (non-visitor spend) £18,158,000

- Spend on second homes estimates cover rates, maintenance, and replacement of furniture and fittings.
- Spend on boats estimates cover berthing charges, servicing and maintenance and upgrading of equipment.
- Additional spending is incurred by friends and relatives as a result of people coming to stay with them.

Gloucestershire – Business turnover

Turnover derived from trip expenditure	Staying visitor related	Day visitor related	Total
Accommodation	£130,961,000	£4,955,000	£135,916,000
Retailing	£43,438,000	£189,877,000	£233,315,000
Catering	£66,565,000	£240,323,000	£306,888,000
Attractions/entertainment	£26,424,000	£58,189,000	£84,613,000
Transport	£24,324,000	£34,090,000	£58,414,000
Arising from non trip spend	£19,799,000	£0	£19,799,000
Total Direct	£311,511,000	£527,434,000	£838,945,000

^{*}Adjustments have been made to recognise that some spending on retail and food and drink will fall within attractions or accommodation establishments. It is assumed that 40% of travel spend will take place at the origin of the trip rather than at the destination.

Total business turnover supported by tourism activity	Staying visitor related	Day visitor related	Total
Direct	£311,511,000	£527,434,000	£838,945,000
Supplier and income induced	£177,059,000	£227,024,000	£404,083,000
Total	£488,570,000	£754,458,000	£1,243,028,000

Gloucestershire – Tourism related employment

Having identified the value of turnover generated by visitor spending in each business sector it is possible to estimate the employment associated with that spending.

The use of visitor expenditure to generate job numbers underestimates the number of jobs arising in the attractions/entertainment sector. The underestimate arises because local authorities and voluntary bodies do not always seek to recoup the full operating costs of individual attractions of facilities from entrance charges. Therefore an additional percentage of direct employment is added to the attractions sector estimates to take account of this factor.

This section of the report looks at employment on three levels;

- **Direct Jobs** Direct jobs are those in businesses in receipt of visitor spending. For example, jobs supported by visitor spending at a hotel would be direct jobs.
- Indirect Jobs Indirect employment arises as a result of expenditure by businesses in direct receipt of visitor expenditure on the purchase of goods and services for their businesses. For example, some of the employment at a business supplying food and drink may be supported through the supplies that the business sells to hotels (or any other business in direct receipt of visitor expenditure).
- **Induced Jobs** Induced jobs are those that are supported by the spending of wages by employees in direct and indirect jobs. Such spending will be spread across a wide range of service sectors.

Estimates are shown for actual jobs and full time equivalent jobs (FTE's).

Gloucestershire – Tourism related employment

Estimated actual employment

Direct 12,971 Indirect 4,070 Induced 2,829 Total 19,871

Full time equivalent employment (FTE's)

Direct 8,837 Indirect 3,571

Induced 2,481

Total 14,889

Direct employment in businesses in receipt of visitor expenditure (FTE's)	Staying visitor related	Day visitor related	Total
Accommodation	1,751	66	1,817
Retailing	318	1,390	1,708
Catering	748	2,702	3,450
Attractions/entertainment	386	849	1,235
Transport	138	193	331
Arising from non trip spend	297	0	297
Total Direct	3,637	5,200	8,837

Impacts of Covid-19

2021 compared to 2019 (pre-pandemic)

Gloucestershire – Impacts on staying visits by accommodation type

Domestic tourists	Trips	Nights	Spend
Serviced	-22%	-12%	-27%
Self catering	2%	15%	-4%
Touring caravans /tents	-2%	12%	-6%
Static vans/holiday centres	0%	-20%	-6%
Group/campus	-40%	-31%	-13%
Paying guest in private homes	0%	0%	0%
Second homes	-41%	-60%	-13%
Boat moorings	25%	-6%	-13%
Other	29%	11%	-13%
Staying with friends and relatives	-49%	-46%	-13%
Total	-26%	-16%	-16%
Overseas tourists	Trips	Nights	Spend
Serviced	-91%	-86%	-89%
Self catering	-93%	-86%	-89%
Touring caravans /tents	-92%	-87%	-89%
Static vans/holiday centres	NA	NA	-97%
Group/campus	-92%	-73%	-82%
Paying guest in private homes	-80%	-51%	-52%
Second homes	-90%	-87%	-93%

0%

-90%

-70%

-83%

Boat moorings

Staying with friends and relatives

Other

Total

0%

-79%

-54%

-68%

0%

-78%

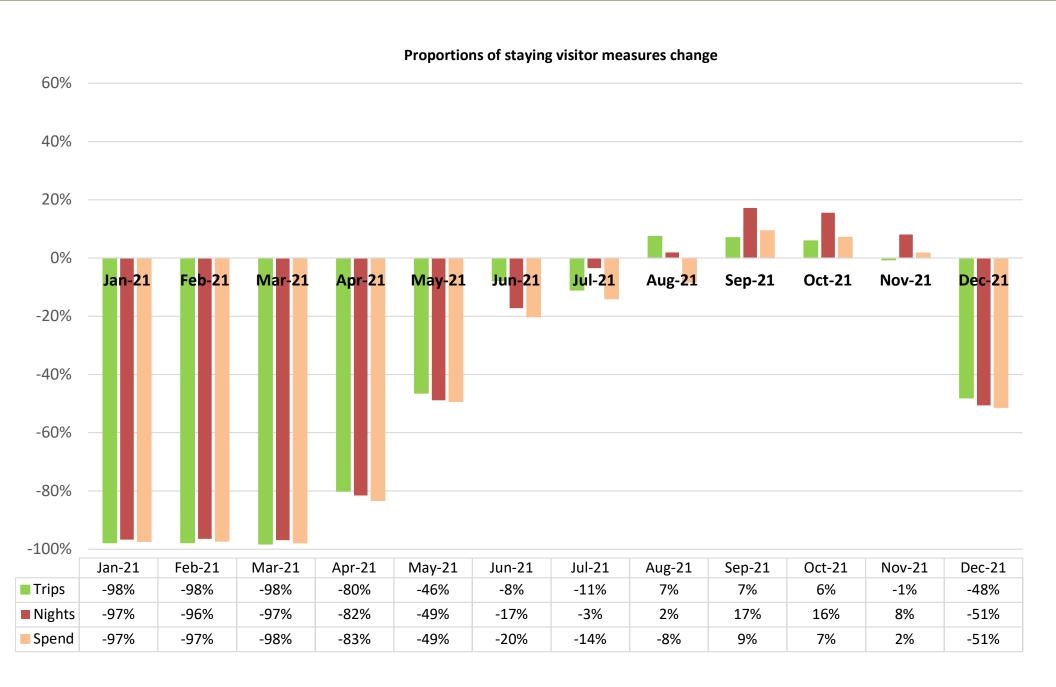
-72%

-82%

Gloucestershire – Impacts on staying visits by accommodation type

All staying visits	Trips	Nights	Spend
Serviced	-32%	-30%	-43%
Self catering	-3%	-3%	-15%
Touring caravans /tents	-8%	3%	-16%
Static vans/holiday centres	0%	-20%	-16%
Group/campus	-58%	-65%	-72%
Paying guest in private homes	-80%	-51%	-52%
Second homes	-45%	-68%	-67%
Boat moorings	25%	-6%	-13%
Other	-35%	-41%	-50%
Staying with friends and relatives	-52%	-49%	-38%
Total	-33%	-31%	-36%

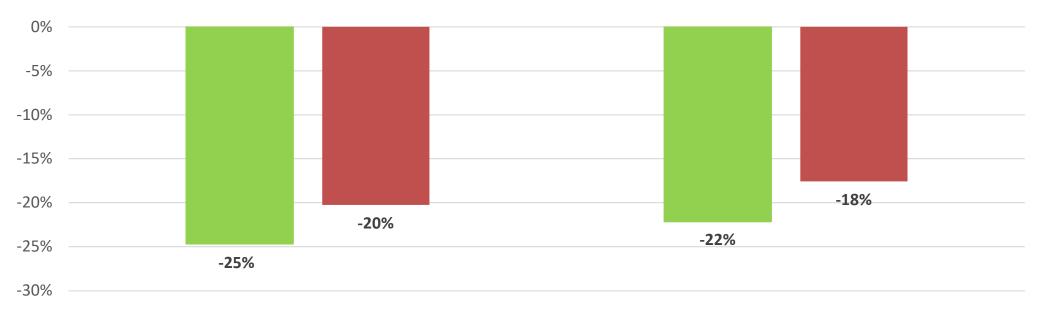
Gloucestershire - Staying visits impacts by month



Gloucestershire – Impacts on day visits by location

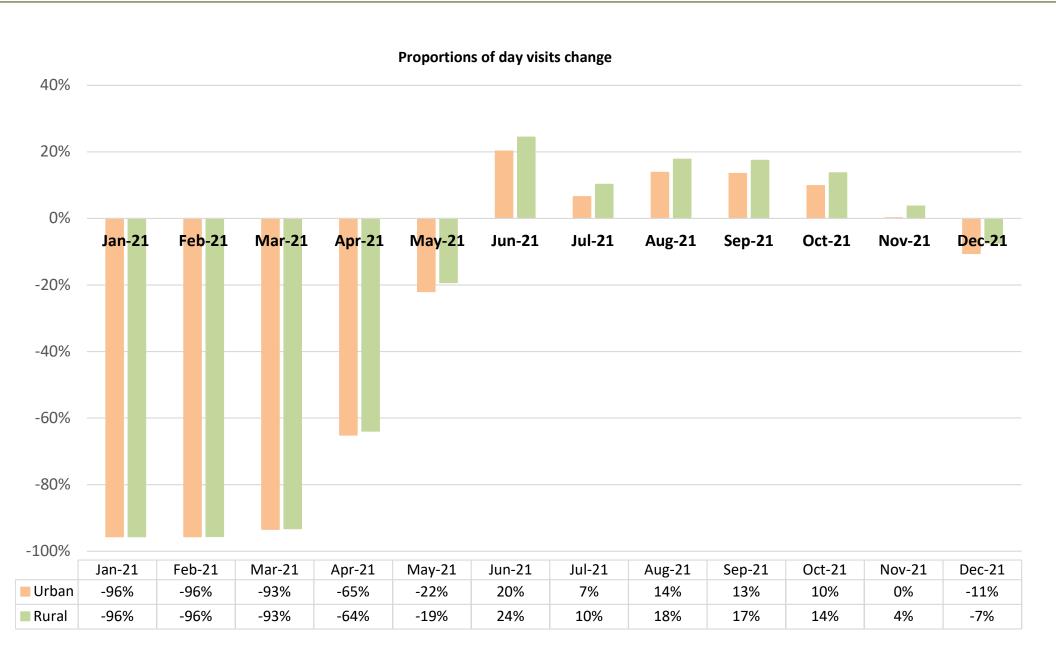
Total day visits	Total day visit spend
-23%	-19%

Proportion of day visits and spend change

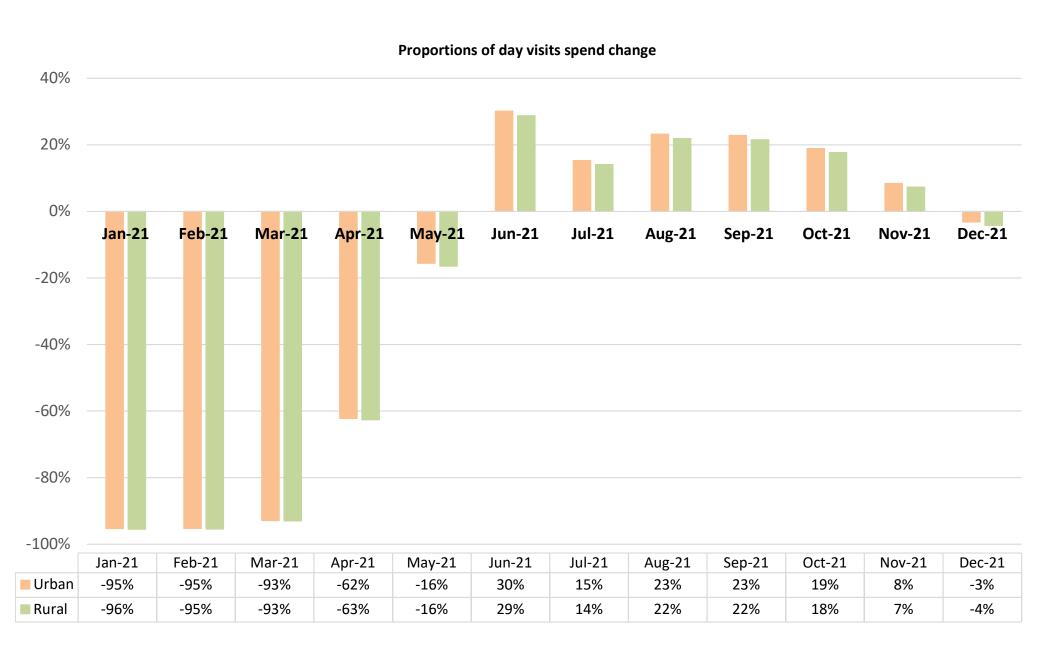


Urban Rural

Gloucestershire - Day visits volume impacts by month and location type



Gloucestershire - Day visits spend impacts by month and location type



Gloucestershire – Impacts on business turnover

Total

Change in turnover derived from trip expenditure	Staying visitor related	Day visitor related	Total
Accommodation	£25,162,000	-£609,000	£24,553,000
Retailing	-£39,487,000	-£39,274,000	-£78,761,000
Catering	-£37,267,000	-£29,533,000	-£66,800,000
Attractions/entertainment	-£52,161,000	-£35,209,000	-£87,370,000
Transport	-£42,085,000	-£15,599,000	-£57,684,000
Arising from non trip spend	-£18,641,000	£0	-£18,641,000
Total Direct	-£164,479,000	-£120,224,000	-£284,703,000
Change in total business turnover supported by tourism activity	Staying visitor related	Day visitor related	Total
Direct	-£164,479,000	-£120,224,000	-£284,703,000
Supplier and income induced	-£45,972,000	-£42,961,000	-£88,933,000

-£210,451,000

-£163,185,000

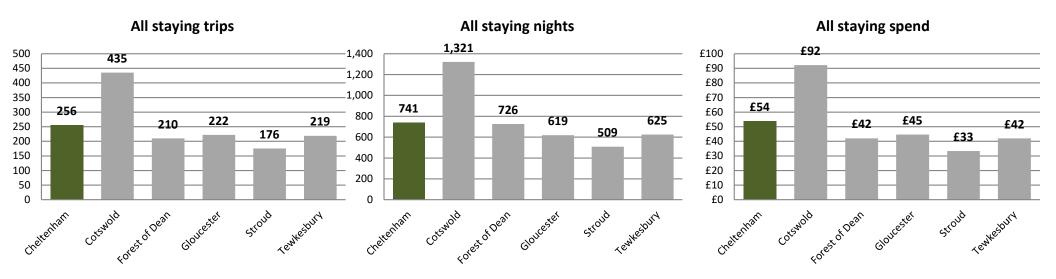
-£373,636,000

District data

Value of Tourism 2021 Cheltenham

Кеу	Facts
256,000	Staying visitor trips
741,000	Staying visitor nights
£53,755,000	Staying visitor spend
1,509,000	Day visits
£64,875,000	Day visitor spend
£118,630,000	Direct visitor spend
£3,310,000	Other related spend
£121,940,000	TOTAL VISITOR RELATED SPEND
£158,827,000	TOTAL BUSINESS TURNOVER SUPPORTED
2,420	Estimated actual employment
1,791	FTE employment
4%	Proportion of all employment

Cheltenham - Staying visits in the county context



Area	Domestic trips (000's)	Overseas trips (000's)	Domestic nights (000's)	Overseas nights (000's)	Domestic spend (millions)	Overseas spend (millions)
Cheltenham	247	9	634	107	£49	£5
Cotswold	425	10	1,201	120	£86	£6
Forest of Dean	204	6	620	106	£38	£4
Gloucester	213	9	509	110	£40	£5
Stroud	168	7	421	88	£30	£3
Tewkesbury	212	7	543	82	£39	£4

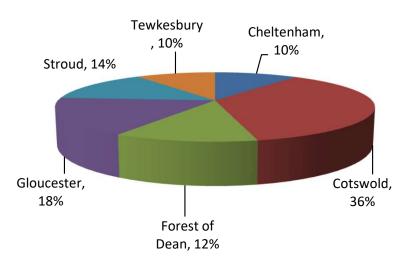
Cheltenham - Staying visits by accommodation type

Domestic tourists	Trips	Nights	Spend
Serviced	105,800	211,000	£21,660,000
Self catering	59,300	212,000	£15,919,000
Touring caravans /tents	10,700	42,000	£1,429,000
Static vans/holiday centres	0	0	£0
Group/campus	600	1,000	£81,000
Paying guest in private homes	0	0	£0
Second homes	800	2,000	£112,000
Boat moorings	0	0	£0
Other	4,000	9,000	£558,000
Staying with friends and relatives	66,200	156,000	£9,311,000
Total	247,300	634,000	£49,070,000

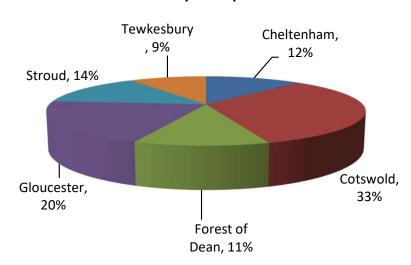
Overseas tourists	Trips	Nights	Spend
Serviced	2,300	11,000	£1,211,000
Self catering	300	6,000	£273,000
Touring caravans /tents	100	0	£22,000
Static vans/holiday centres	0	0	£0
Group/campus	0	2,000	£100,000
Paying guest in private homes	200	13,000	£590,000
Second homes	0	0	£17,000
Boat moorings	0	0	£0
Other	300	2,000	£184,000
Staying with friends and relatives	5,400	73,000	£2,288,000
Total	8,700	107,000	£4,685,000

Cheltenham - Day visits in the county context





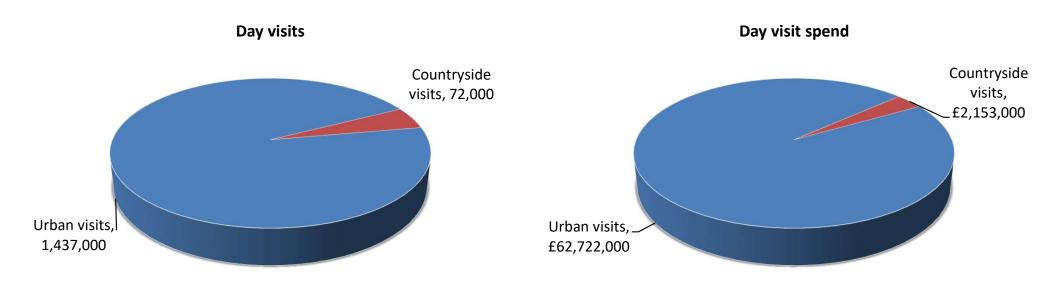
All day visit spend



Area	Day visits	Day visit spend
Cheltenham	1.5	£64.9
Cotswold	5.4	£180.8
Forest of Dean	1.8	£63.0
Gloucester	2.6	£112.4
Stroud	2.1	£77.5
Tewkesbury	1.4	£51.7

Cheltenham - Day visits by location

Total day visits	Total day visit spend
1,509,000	£64,875,000



Cheltenham – Direct visitor expenditure by category



Accommodation

£21,179,000

Overseas staying visitors

£1,435,000

Totals

£22,614,000 (19%)



Shopping

 UK staying visitors £6,294,000

 Overseas staying visitors £1,377,000

 Day visitors £27,829,000 £35,500,000 (30%)



Food & drink

 UK staying visitors £10,937,000

 Overseas staying visitors £1,043,000

 Day visitors £26,707,000 £38,687,000 (33%)



Attractions/entertainment

 UK staying visitors £4,042,000

 Overseas staying visitors £375,000

Day visitors £4,817,000 £9,234,000 (8%)



Travel

 UK staying visitors £6,619,000

 Overseas staying visitors £456,000

 Day visitors £5,522,000 £12,597,000 (11%)

Cheltenham – Other visitor related expenditure by category



Second Homes £22,000



Visiting friends and relatives (non-visitor spend) £3,288,000

- Spend on second homes estimates cover rates, maintenance, and replacement of furniture and fittings.
- Additional spending is incurred by friends and relatives as a result of people coming to stay with them.

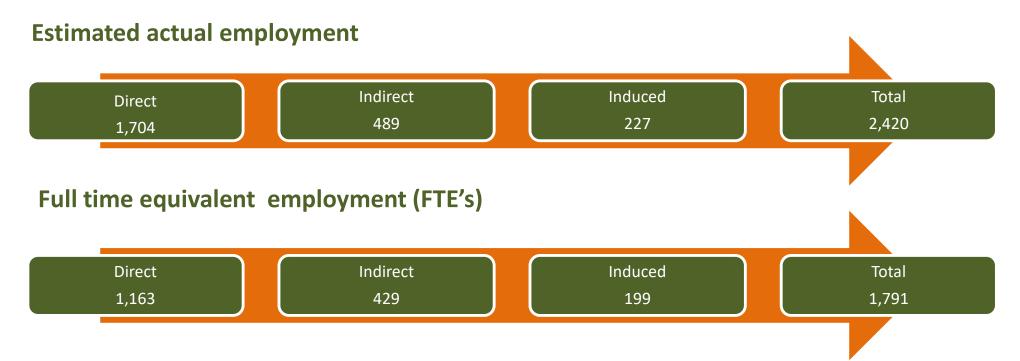
Cheltenham – Business turnover

Turnover derived from trip expenditure	Staying visitor related	Day visitor related	Total
Accommodation	£22,854,000	£534,000	£23,388,000
Retailing	£7,594,000	£27,551,000	£35,145,000
Catering	£11,620,000	£25,906,000	£37,526,000
Attractions/entertainment	£4,613,000	£5,362,000	£9,975,000
Transport	£4,245,000	£3,313,000	£7,558,000
Arising from non trip spend	£3,310,000	£0	£3,310,000
Total Direct	£54,236,000	£62,666,000	£116,902,000

^{*}Adjustments have been made to recognise that some spending on retail and food and drink will fall within attractions or accommodation establishments. It is assumed that 40% of travel spend will take place at the origin of the trip rather than at the destination.

Total business turnover supported by tourism activity	Staying visitor related	Day visitor related	Total
Direct	£54,236,000	£62,666,000	£116,902,000
Supplier and income induced	£23,511,000	£18,414,000	£41,925,000
Total	£77,747,000	£81,080,000	£158,827,000

Cheltenham – Tourism related employment



Direct employment in businesses in receipt of visitor expenditure (FTE's)	Staying visitor related	Day visitor related	Total
Accommodation	288	7	295
Retailing	52	190	243
Catering	123	275	398
Attractions/entertainment	63	74	137
Transport	23	18	40
Arising from non trip spend	50	0	50
Total Direct	600	563	1,163

Cheltenham – Impacts of Covid-19

Staying visitor measures % change compared to 2019	Trips	Nights	Spend
UK staying visitors	-28%	-18%	-18%
Overseas staying visitors	-83%	-67%	-81%
All staying visitors	-35%	-33%	-37%

Day visitor measures % change compared to 2019	Trips	Spend
Urban day visitors	-25%	-20%
Countryside day visitors	-22%	-18%
Coastal day visitors	0%	0%
All day visitors	-25%	-20%

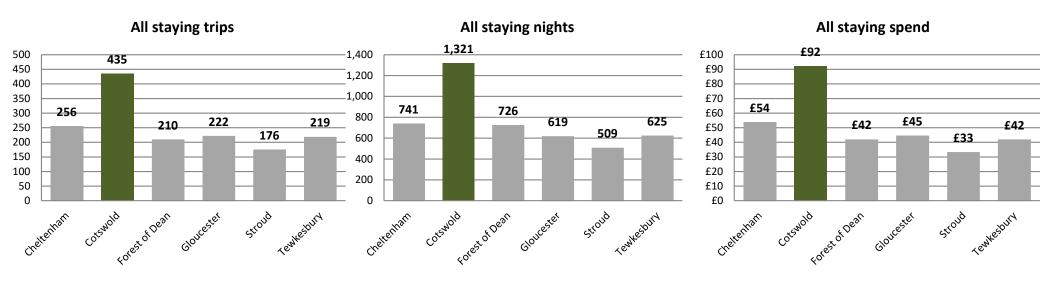
В	Business turnover change compared to 2019	Staying visitor related	Day visitor related	Total visitor related
V	alue lost	-£43,110,000	-£19,388,000	-£62,498,000

Value of Tourism 2021

Cotswold

Key Facts		
435,000	Staying visitor trips	
1,321,000	Staying visitor nights	
£92,189,000	Staying visitor spend	
5,420,000	Day visits	
£180,764,000	Day visitor spend	
£272,953,000	Direct visitor spend	
£3,168,000	Other related spend	
£276,121,000	TOTAL VISITOR RELATED SPEND	
£319,266,000	TOTAL BUSINESS TURNOVER SUPPORTED	
5,718	Estimated actual employment	
4,073	FTE employment	
13%	Proportion of all employment	

Cotswold - Staying visits in the county context



Area	Domestic trips (000's)	Overseas trips (000's)	Domestic nights (000's)	Overseas nights (000's)	Domestic spend (millions)	Overseas spend (millions)
Cheltenham	247	9	634	107	£49	£5
Cotswold	425	10	1,201	120	£86	£6
Forest of Dean	204	6	620	106	£38	£4
Gloucester	213	9	509	110	£40	£5
Stroud	168	7	421	88	£30	£3
Tewkesbury	212	7	543	82	£39	£4

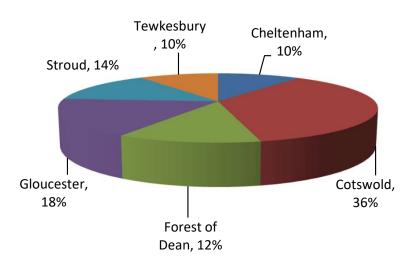
Cotswold - Staying visits by accommodation type

Domestic tourists	Trips	Nights	Spend
Serviced	154,200	308,000	£31,568,000
Self catering	132,100	473,000	£35,475,000
Touring caravans /tents	58,300	228,000	£7,760,000
Static vans/holiday centres	1,500	6,000	£334,000
Group/campus	4,800	11,000	£678,000
Paying guest in private homes	0	0	£0
Second homes	15,300	36,000	£2,152,000
Boat moorings	4,600	11,000	£654,000
Other	3,100	7,000	£435,000
Staying with friends and relatives	51,500	121,000	£7,248,000
Total	425,000	1,201,000	£86,304,000

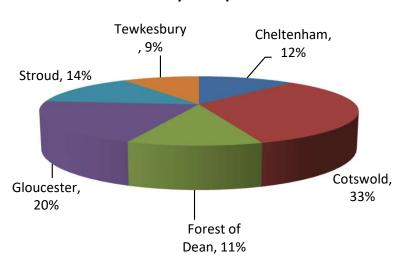
Overseas tourists	Trips	Nights	Spend
Serviced	3,300	16,000	£1,765,000
Self catering	600	13,000	£608,000
Touring caravans /tents	400	3,000	£119,000
Static vans/holiday centres	0	0	£1,000
Group/campus	300	18,000	£840,000
Paying guest in private homes	100	6,000	£295,000
Second homes	300	6,000	£333,000
Boat moorings	0	0	£0
Other	200	2,000	£143,000
Staying with friends and relatives	4,200	57,000	£1,781,000
Total	10,000	120,000	£5,885,000

Cotswold - Day visits in the county context





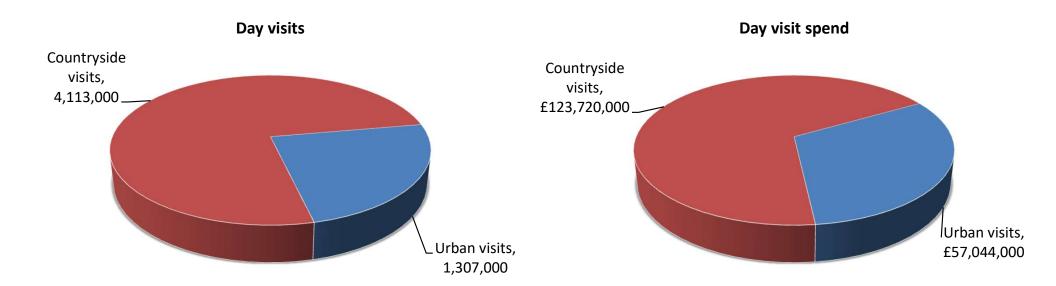
All day visit spend



Area	Day visits	Day visit spend
Cheltenham	1.5	£64.9
Cotswold	5.4	£180.8
Forest of Dean	1.8	£63.0
Gloucester	2.6	£112.4
Stroud	2.1	£77.5
Tewkesbury	1.4	£51.7

Cotswold - Day visits by location

Total day visits	Total day visit spend
5,420,000	£180,764,000



Cotswold – Direct visitor expenditure by category



Accommodation

£37,250,000

Overseas staying visitors

£1,802,000

Totals

£39,052,000 (14%)



Shopping

 UK staying visitors £11,069,000

 Overseas staying visitors £1,730,000

 Day visitors £52,280,000 £65,079,000 (24%)



Food & drink

 UK staying visitors £19,236,000

 Overseas staying visitors £1,310,000

 Day visitors £86,571,000 £107,117,000 (39%)



Attractions/entertainment

 UK staying visitors £7,109,000

 Overseas staying visitors £471,000

Day visitors £20,819,000 £28,399,000 (10%)



Travel

 UK staying visitors £11,641,000

 Overseas staying visitors £573,000

 Day visitors £21,095,000 £33,309,000 (12%)

Cotswold – Other visitor related expenditure by category



Second Homes £419,000



Boats £189,000



Visiting friends and relatives (non-visitor spend) £2,560,000

- Spend on second homes estimates cover rates, maintenance, and replacement of furniture and fittings.
- Spend on boats estimates cover berthing charges, servicing and maintenance and upgrading of equipment.
- Additional spending is incurred by friends and relatives as a result of people coming to stay with them.

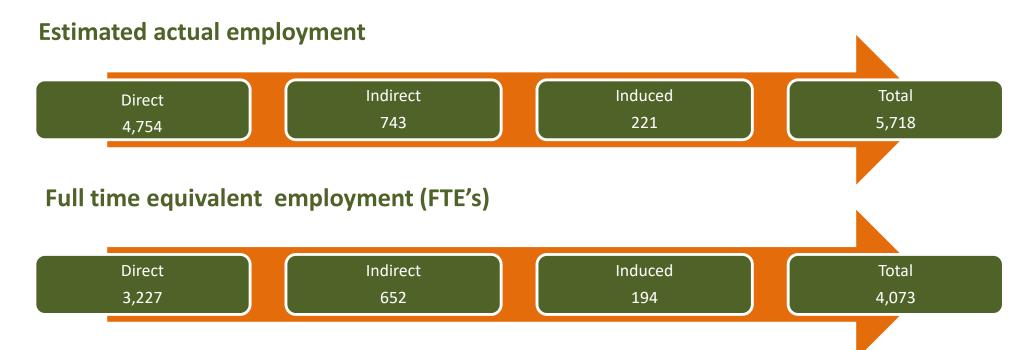
Cotswold – Business turnover

Turnover derived from trip expenditure	Staying visitor related	Day visitor related	Total
Accommodation	£39,463,000	£1,731,000	£41,194,000
Retailing	£12,671,000	£51,757,000	£64,428,000
Catering	£19,929,000	£83,974,000	£103,903,000
Attractions/entertainment	£7,913,000	£22,207,000	£30,120,000
Transport	£7,328,000	£12,657,000	£19,985,000
Arising from non trip spend	£3,168,000	£0	£3,168,000
Total Direct	£90,472,000	£172,326,000	£262,798,000

^{*}Adjustments have been made to recognise that some spending on retail and food and drink will fall within attractions or accommodation establishments. It is assumed that 40% of travel spend will take place at the origin of the trip rather than at the destination.

Total business turnover supported by tourism activity	Staying visitor related	Day visitor related	Total
Direct	£90,472,000	£172,326,000	£262,798,000
Supplier and income induced	£23,834,000	£32,634,000	£56,468,000
Total	£114,306,000	£204,960,000	£319,266,000

Cotswold – Tourism related employment



Direct employment in businesses in receipt of visitor expenditure (FTE's)	Staying visitor related	Day visitor related	Total
Accommodation	612	27	639
Retailing	108	439	547
Catering	260	1,094	1,354
Attractions/entertainment	134	376	510
Transport	48	83	131
Arising from non trip spend	47	0	47
Total Direct	1,208	2,019	3,227

Cotswold – Impacts of Covid-19

Staying visitor measures % change compared to 2019	Trips	Nights	Spend
UK staying visitors	-18%	-8%	-13%
Overseas staying visitors	-85%	-74%	-85%
All staying visitors	-26%	-26%	-33%

Day visitor measures % change compared to 2019	Trips	Spend
Urban day visitors	-25%	-20%
Countryside day visitors	-22%	-18%
Coastal day visitors	0%	0%
All day visitors	-23%	-18%

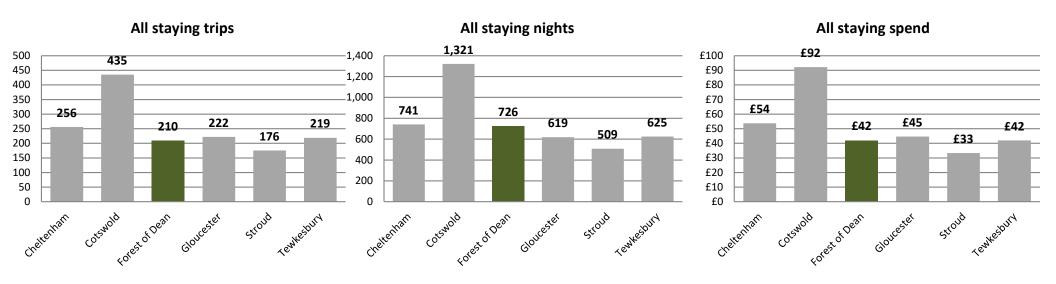
Business turnover change compared to 2019	Staying visitor related	Day visitor related	Total visitor related
Value lost	-£55,558,000	-£43,274,000	-£98,832,000

Value of Tourism 2021

Forest of Dean

Key Facts		
210,000	Staying visitor trips	
726,000	Staying visitor nights	
£42,065,000	Staying visitor spend	
1,819,000	Day visits	
£62,988,000	Day visitor spend	
£105,053,000	Direct visitor spend	
£2,522,000	Other related spend	
£107,575,000	TOTAL VISITOR RELATED SPEND	
£124,725,000	TOTAL BUSINESS TURNOVER SUPPORTED	
2,180	Estimated actual employment	
1,559	FTE employment	
5%	Proportion of all employment	

Forest of Dean - Staying visits in the county context



Area	Domestic trips (000's)	Overseas trips (000's)	Domestic nights (000's)	Overseas nights (000's)	Domestic spend (millions)	Overseas spend (millions)
Cheltenham	247	9	634	107	£49	£5
Cotswold	425	10	1,201	120	£86	£6
Forest of Dean	204	6	620	106	£38	£4
Gloucester	213	9	509	110	£40	£5
Stroud	168	7	421	88	£30	£3
Tewkesbury	212	7	543	82	£39	£4

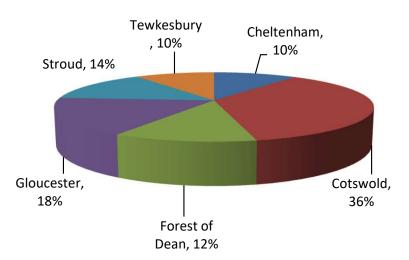
Forest of Dean - Staying visits by accommodation type

Domestic tourists	Trips	Nights	Spend
Serviced	31,200	62,000	£6,377,000
Self catering	57,500	206,000	£15,434,000
Touring caravans /tents	51,100	200,000	£6,806,000
Static vans/holiday centres	200	1,000	£39,000
Group/campus	9,900	23,000	£1,387,000
Paying guest in private homes	0	0	£0
Second homes	1,900	5,000	£271,000
Boat moorings	0	0	£0
Other	3,000	7,000	£419,000
Staying with friends and relatives	49,700	117,000	£6,991,000
Total	204,000	620,000	£37,725,000

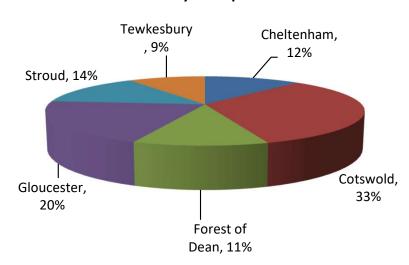
Overseas tourists	Trips	Nights	Spend
Serviced	700	3,000	£357,000
Self catering	300	5,000	£265,000
Touring caravans /tents	400	2,000	£104,000
Static vans/holiday centres	0	0	£0
Group/campus	700	37,000	£1,717,000
Paying guest in private homes	0	0	£0
Second homes	0	1,000	£42,000
Boat moorings	0	0	£0
Other	200	2,000	£138,000
Staying with friends and relatives	4,100	55,000	£1,718,000
Total	6,000	106,000	£4,340,000

Forest of Dean - Day visits in the county context

All day visits



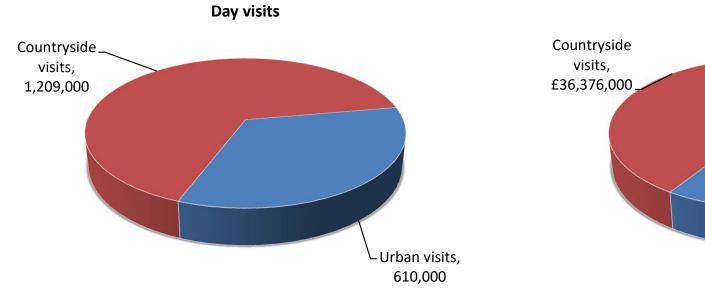
All day visit spend

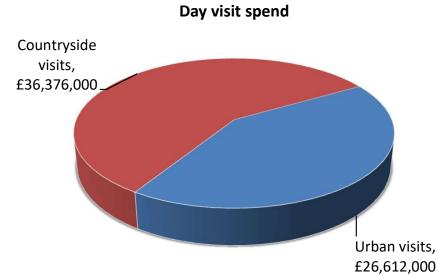


Area	Day visits	Day visit spend
Cheltenham	1.5	£64.9
Cotswold	5.4	£180.8
Forest of Dean	1.8	£63.0
Gloucester	2.6	£112.4
Stroud	2.1	£77.5
Tewkesbury	1.4	£51.7

Forest of Dean - Day visits by location

Total day visits	Total day visit spend
1,819,000	£62,988,000





Forest of Dean – Direct visitor expenditure by category



Accommodation

UK staying visitors

£16,283,000

Overseas staying visitors
 £1,

£1,329,000

Totals

£17,612,000 (17%)



Shopping

• UK staying visitors £4,838,000

• Overseas staying visitors £1,276,000

• Day visitors £19,662,000

£25,776,000 (25%)



Food & drink

• UK staying visitors £8,408,000

• Overseas staying visitors £966,000

• Day visitors £29,471,000

£38,845,000 (37%)



Attractions/entertainment

• UK staying visitors £3,107,000

• Overseas staying visitors £347,000

Day visitors £6,831,000

£10,285,000 (10%)



Travel

• UK staying visitors £5,088,000

• Overseas staying visitors £422,000

• Day visitors £7,024,000

£12,534,000 (12%)

Forest of Dean – Other visitor related expenditure by category



Second Homes £53,000



Visiting friends and relatives (non-visitor spend) £2,469,000

- Spend on second homes estimates cover rates, maintenance, and replacement of furniture and fittings.
- Additional spending is incurred by friends and relatives as a result of people coming to stay with them.

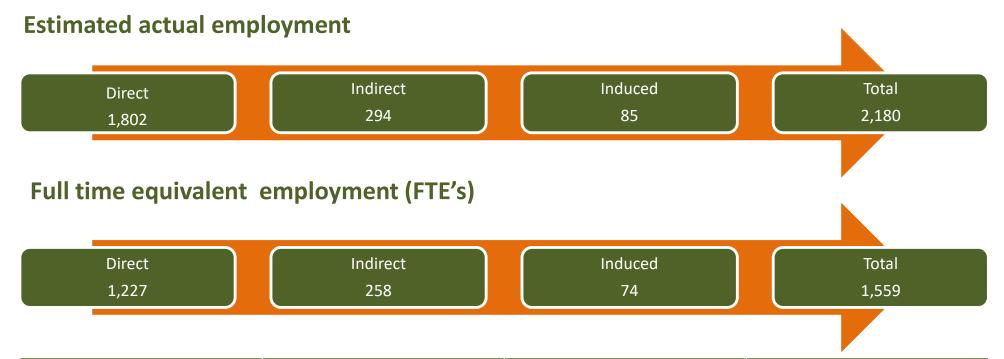
Forest of Dean – Business turnover

Turnover derived from trip expenditure	Staying visitor related	Day visitor related	Total
Accommodation	£17,799,000	£589,000	£18,388,000
Retailing	£6,053,000	£19,466,000	£25,519,000
Catering	£9,093,000	£28,586,000	£37,679,000
Attractions/entertainment	£3,609,000	£7,323,000	£10,932,000
Transport	£3,306,000	£4,214,000	£7,520,000
Arising from non trip spend	£2,522,000	£0	£2,522,000
Total Direct	£42,382,000	£60,178,000	£102,560,000

^{*}Adjustments have been made to recognise that some spending on retail and food and drink will fall within attractions or accommodation establishments. It is assumed that 40% of travel spend will take place at the origin of the trip rather than at the destination.

Total business turnover supported by tourism activity	Staying visitor related	Day visitor related	Total
Direct	£42,382,000	£60,178,000	£102,560,000
Supplier and income induced	£11,045,000	£11,120,000	£22,165,000
Total	£53,427,000	£71,298,000	£124,725,000

Forest of Dean – Tourism related employment



Direct employment in businesses in receipt of visitor expenditure (FTE's)	Staying visitor related	Day visitor related	Total
Accommodation	268	9	276
Retailing	50	160	210
Catering	115	361	476
Attractions/entertainment	59	120	179
Transport	21	27	48
Arising from non trip spend	38	0	38
Total Direct	550	677	1,227

Forest of Dean – Impacts of Covid-19

Staying visitor measures % change compared to 2019	Trips	Nights	Spend
UK staying visitors	-24%	-11%	-11%
Overseas staying visitors	-85%	-69%	-81%
All staying visitors	-31%	-30%	-36%

Day visitor measures % change compared to 2019	Trips	Spend
Urban day visitors	-25%	-20%
Countryside day visitors	-22%	-18%
Coastal day visitors	0%	0%
All day visitors	-23%	-19%

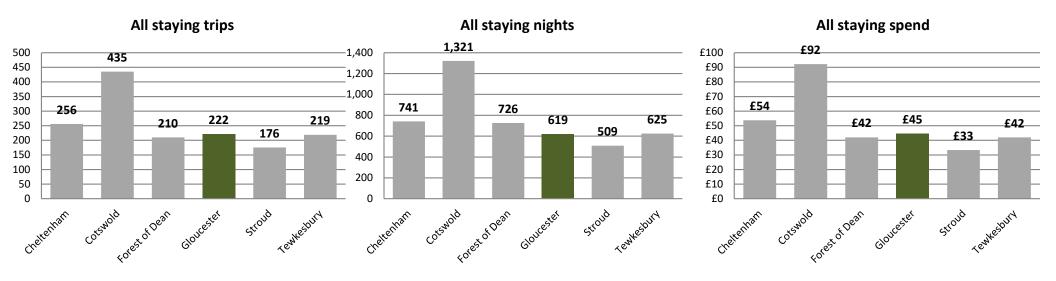
Business turnover change compared to 2019	Staying visitor related	Day visitor related	Total visitor related
Value lost	-£29,466,000	-£15,571,000	-£45,037,000

Value of Tourism 2021

Gloucester

Key Facts		
221,900	Staying visitor trips	
619,000	Staying visitor nights	
£44,593,000	Staying visitor spend	
2,629,000	Day visits	
£112,389,000	Day visitor spend	
£156,982,000	Direct visitor spend	
£3,787,000	Other related spend	
£160,769,000	TOTAL VISITOR RELATED SPEND	
£207,797,000	TOTAL BUSINESS TURNOVER SUPPORTED	
3,351	Estimated actual employment	
2,458	FTE employment	
5%	Proportion of all employment	

Gloucester - Staying visits in the county context



Area	Domestic trips (000's)	Overseas trips (000's)	Domestic nights (000's)	Overseas nights (000's)	Domestic spend (millions)	Overseas spend (millions)
Cheltenham	247	9	634	107	£49	£5
Cotswold	425	10	1,201	120	£86	£6
Forest of Dean	204	6	620	106	£38	£4
Gloucester	213	9	509	110	£40	£5
Stroud	168	7	421	88	£30	£3
Tewkesbury	212	7	543	82	£39	£4

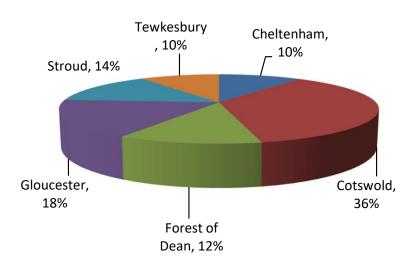
Gloucester - Staying visits by accommodation type

Domestic tourists	Trips	Nights	Spend
Serviced	97,900	195,000	£20,031,000
Self catering	29,500	106,000	£7,919,000
Touring caravans /tents	4,400	17,000	£586,000
Static vans/holiday centres	0	0	£0
Group/campus	0	0	£0
Paying guest in private homes	0	0	£0
Second homes	300	1,000	£38,000
Boat moorings	2,600	6,000	£360,000
Other	4,400	10,000	£624,000
Staying with friends and relatives	74,000	174,000	£10,411,000
Total	213,000	509,000	£39,968,000

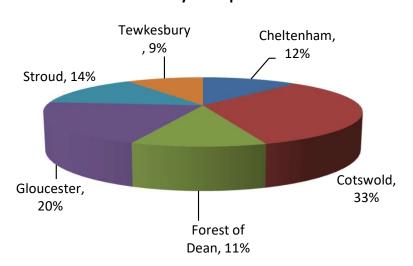
Overseas tourists	Trips	Nights	Spend
Serviced	2,100	10,000	£1,120,000
Self catering	100	3,000	£136,000
Touring caravans /tents	0	0	£9,000
Static vans/holiday centres	0	0	£0
Group/campus	0	0	£0
Paying guest in private homes	200	13,000	£590,000
Second homes	0	0	£6,000
Boat moorings	0	0	£0
Other	300	3,000	£205,000
Staying with friends and relatives	6,100	82,000	£2,559,000
Total	8,900	110,000	£4,625,000

Gloucester - Day visits in the county context





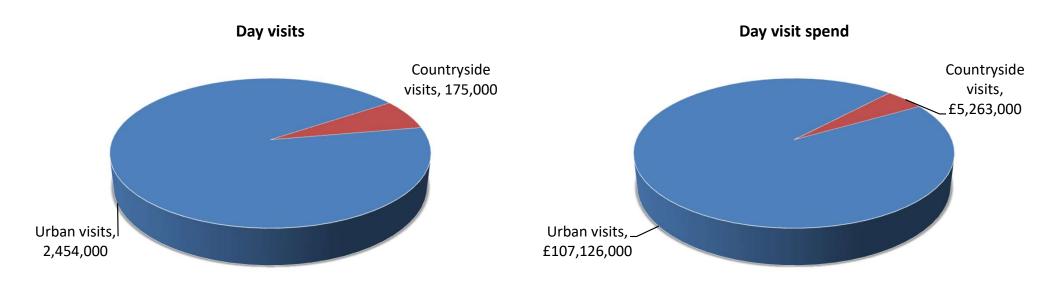
All day visit spend



Area	Day visits	Day visit spend
Cheltenham	1.5	£64.9
Cotswold	5.4	£180.8
Forest of Dean	1.8	£63.0
Gloucester	2.6	£112.4
Stroud	2.1	£77.5
Tewkesbury	1.4	£51.7

Gloucester - Day visits by location

Total day visits	Total day visit spend
2,629,000	£112,389,000



Gloucester – Direct visitor expenditure by category



Accommodation

£17,251,000

Overseas staying visitors

£1,416,000

Totals

£18,667,000 (12%)



Shopping

 UK staying visitors £5,126,000

 Overseas staying visitors £1,359,000

 Day visitors £47,881,000 £54,366,000 (35%)



Food & drink

 UK staying visitors £8,908,000

 Overseas staying visitors £1,029,000

 Day visitors £46,426,000 £56,363,000 (36%)



Attractions/entertainment

 UK staying visitors £3,292,000

 Overseas staying visitors £370,000

Day visitors £8,441,000 £12,103,000 (8%)



Travel

 UK staying visitors £5,391,000

 Overseas staying visitors £450,000

 Day visitors £9,640,000 £15,481,000 (10%)

Gloucester – Other visitor related expenditure by category



Second Homes £7,000



Boats £104,000



Visiting friends and relatives (non-visitor spend) £3,676,000

- Spend on second homes estimates cover rates, maintenance, and replacement of furniture and fittings.
- Spend on boats estimates cover berthing charges, servicing and maintenance and upgrading of equipment.
- Additional spending is incurred by friends and relatives as a result of people coming to stay with them.

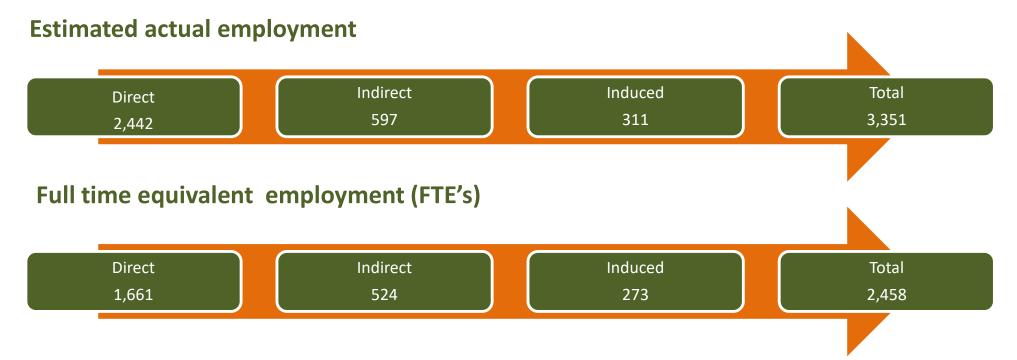
Gloucester – Business turnover

Turnover derived from trip expenditure	Staying visitor related	Day visitor related	Total
Accommodation	£18,866,000	£929,000	£19,795,000
Retailing	£6,421,000	£47,403,000	£53,824,000
Catering	£9,639,000	£45,033,000	£54,672,000
Attractions/entertainment	£3,826,000	£9,384,000	£13,210,000
Transport	£3,505,000	£5,784,000	£9,289,000
Arising from non trip spend	£3,787,000	£0	£3,787,000
Total Direct	£46,044,000	£108,533,000	£154,577,000

^{*}Adjustments have been made to recognise that some spending on retail and food and drink will fall within attractions or accommodation establishments. It is assumed that 40% of travel spend will take place at the origin of the trip rather than at the destination.

Total business turnover supported by tourism activity	Staying visitor related	Day visitor related	Total
Direct	£46,044,000	£108,533,000	£154,577,000
Supplier and income induced	£20,288,000	£32,932,000	£53,220,000
Total	£66,332,000	£141,465,000	£207,797,000

Gloucester – Tourism related employment



Direct employment in businesses in receipt of visitor expenditure (FTE's)	Staying visitor related	Day visitor related	Total
Accommodation	266	13	280
Retailing	50	367	416
Catering	114	535	649
Attractions/entertainment	59	145	204
Transport	21	35	56
Arising from non trip spend	57	0	57
Total Direct	567	1,094	1,661

Gloucester – Impacts of Covid-19

Staying visitor measures % change compared to 2019	Trips	Nights	Spend
UK staying visitors	-32%	-25%	-20%
Overseas staying visitors	-82%	-65%	-80%
All staying visitors	-39%	-37%	-39%

Day visitor measures % change compared to 2019	Trips	Spend
Urban day visitors	-25%	-20%
Countryside day visitors	-22%	-18%
Coastal day visitors	0%	0%
All day visitors	-25%	-20%

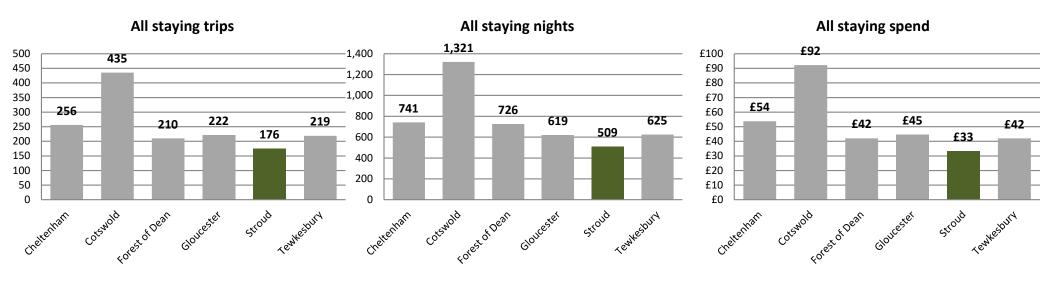
Business turnover change compared to 2019	Staying visitor related	Day visitor related	Total visitor related
Value lost	-£39,788,000	-£32,729,000	-£72,517,000

Value of Tourism 2021

Stroud

Key Facts		
175,600	Staying visitor trips	
509,000	Staying visitor nights	
£33,308,000	Staying visitor spend	
2,104,000	Day visits	
£77,462,000	Day visitor spend	
£110,770,000	Direct visitor spend	
£3,303,000	Other related spend	
£114,073,000	TOTAL VISITOR RELATED SPEND	
£147,377,000	TOTAL BUSINESS TURNOVER SUPPORTED	
2,285	Estimated actual employment	
1,687	FTE employment	
4%	Proportion of all employment	

Stroud - Staying visits in the county context



Area	Domestic trips (000's)	Overseas trips (000's)	Domestic nights (000's)	Overseas nights (000's)	Domestic spend (millions)	Overseas spend (millions)
Cheltenham	247	9	634	107	£49	£5
Cotswold	425	10	1,201	120	£86	£6
Forest of Dean	204	6	620	106	£38	£4
Gloucester	213	9	509	110	£40	£5
Stroud	168	7	421	88	£30	£3
Tewkesbury	212	7	543	82	£39	£4

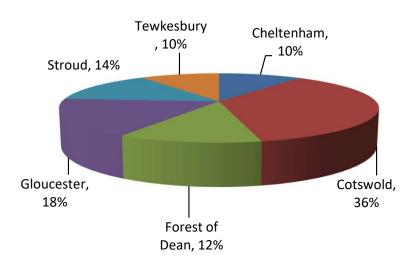
Stroud - Staying visits by accommodation type

Domestic tourists	Trips	Nights	Spend
Serviced	56,900	113,000	£11,641,000
Self catering	21,100	75,000	£5,657,000
Touring caravans /tents	12,800	50,000	£1,704,000
Static vans/holiday centres	0	0	£0
Group/campus	0	0	£0
Paying guest in private homes	0	0	£0
Second homes	2,600	6,000	£365,000
Boat moorings	1,800	4,000	£248,000
Other	4,100	10,000	£582,000
Staying with friends and relatives	69,000	162,000	£9,705,000
Total	168,200	421,000	£29,901,000

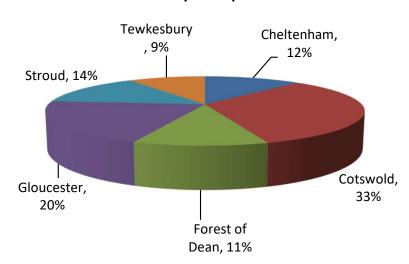
Overseas tourists	Trips	Nights	Spend
Serviced	1,200	6,000	£651,000
Self catering	100	2,000	£97,000
Touring caravans /tents	100	1,000	£26,000
Static vans/holiday centres	0	0	£0
Group/campus	0	0	£0
Paying guest in private homes	0	0	£0
Second homes	0	1,000	£56,000
Boat moorings	0	0	£0
Other	300	2,000	£191,000
Staying with friends and relatives	5,700	76,000	£2,385,000
Total	7,400	88,000	£3,407,000

Stroud - Day visits in the county context





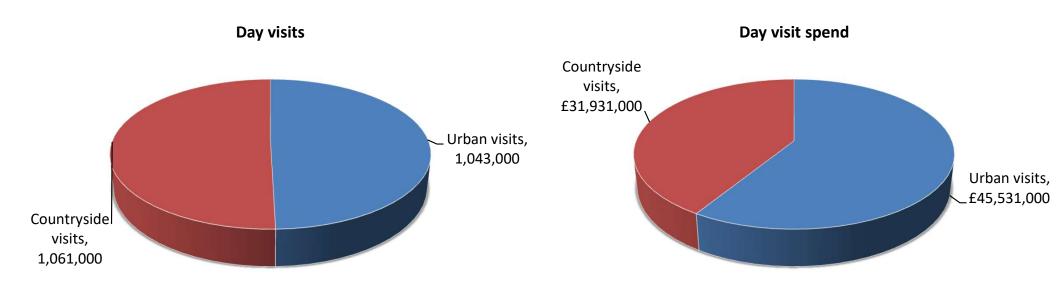
All day visit spend



Area	Day visits	Day visit spend
Cheltenham	1.5	£64.9
Cotswold	5.4	£180.8
Forest of Dean	1.8	£63.0
Gloucester	2.6	£112.4
Stroud	2.1	£77.5
Tewkesbury	1.4	£51.7

Stroud - Day visits by location

Total day visits	Total day visit spend
2,104,000	£77,462,000



Stroud – Direct visitor expenditure by category



Accommodation

£12,906,000

Overseas staying visitors

£1,043,000

Totals

£13,949,000 (13%)



Shopping

 UK staying visitors £3,835,000

 Overseas staying visitors £1,001,000

 Day visitors £26,928,000 £31,764,000 (29%)



Food & drink

 UK staying visitors £6,665,000

 Overseas staying visitors £758,000

 Day visitors £34,921,000 £42,344,000 (38%)



Attractions/entertainment

 UK staying visitors £2,463,000

 Overseas staying visitors £272,000

Day visitors £7,596,000 £10,331,000 (9%)



Travel

 UK staying visitors £4,033,000

 Overseas staying visitors £332,000

 Day visitors £8,017,000 £12,382,000 (11%)

Stroud – Other visitor related expenditure by category



Second Homes £71,000



Boats £72,000



Visiting friends and relatives (non-visitor spend) £3,160,000

- Spend on second homes estimates cover rates, maintenance, and replacement of furniture and fittings.
- Spend on boats estimates cover berthing charges, servicing and maintenance and upgrading of equipment.
- Additional spending is incurred by friends and relatives as a result of people coming to stay with them.

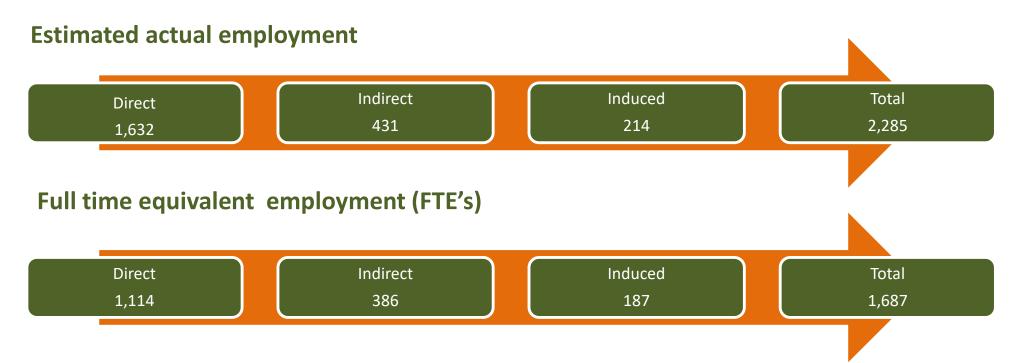
Stroud – Business turnover

Turnover derived from trip expenditure	Staying visitor related	Day visitor related	Total
Accommodation	£14,097,000	£698,000	£14,795,000
Retailing	£4,788,000	£26,659,000	£31,447,000
Catering	£7,200,000	£33,873,000	£41,073,000
Attractions/entertainment	£2,858,000	£8,215,000	£11,073,000
Transport	£2,619,000	£4,810,000	£7,429,000
Arising from non trip spend	£3,303,000	£0	£3,303,000
Total Direct	£34,865,000	£74,255,000	£109,120,000

^{*}Adjustments have been made to recognise that some spending on retail and food and drink will fall within attractions or accommodation establishments. It is assumed that 40% of travel spend will take place at the origin of the trip rather than at the destination.

Total business turnover supported by tourism activity	Staying visitor related	Day visitor related	Total
Direct	£34,865,000	£74,255,000	£109,120,000
Supplier and income induced	£15,074,000	£23,183,000	£38,257,000
Total	£49,939,000	£97,438,000	£147,377,000

Stroud – Tourism related employment



Direct employment in businesses in receipt of visitor expenditure (FTE's)	Staying visitor related	Day visitor related	Total
Accommodation	184	9	193
Retailing	34	190	224
Catering	79	371	450
Attractions/entertainment	41	117	157
Transport	14	27	41
Arising from non trip spend	49	0	49
Total Direct	401	713	1,114

Stroud – Impacts of Covid-19

Staying visitor measures % change compared to 2019	Trips	Nights	Spend
UK staying visitors	-33%	-26%	-18%
Overseas staying visitors	-81%	-64%	-80%
All staying visitors	-40%	-37%	-38%

Day visitor measures % change compared to 2019	Trips	Spend
Urban day visitors	-25%	-20%
Countryside day visitors	-22%	-18%
Coastal day visitors	0%	0%
All day visitors	-23%	-19%

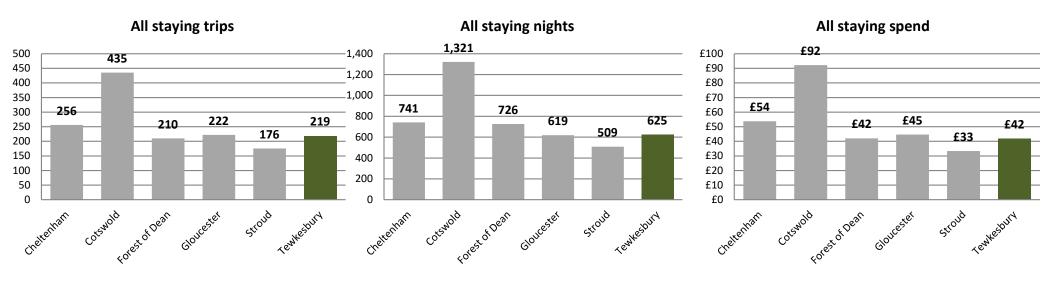
Business turnover change compared to 2019	Staying visitor related	Day visitor related	Total visitor related
Value lost	-£29,729,000	-£21,614,000	-£51,343,000

Value of Tourism 2021

Tewkesbury

Key Facts	
219,000	Staying visitor trips
625,000	Staying visitor nights
£42,016,000	Staying visitor spend
1,441,000	Day visits
£51,683,000	Day visitor spend
£93,699,000	Direct visitor spend
£3,442,000	Other related spend
£97,141,000	TOTAL VISITOR RELATED SPEND
£112,360,000	TOTAL BUSINESS TURNOVER SUPPORTED
1,680	Estimated actual employment
1,215	FTE employment
4%	Proportion of all employment

Tewkesbury - Staying visits in the county context



Area	Domestic trips (000's)	Overseas trips (000's)	Domestic nights (000's)	Overseas nights (000's)	Domestic spend (millions)	Overseas spend (millions)
Cheltenham	247	9	634	107	£49	£5
Cotswold	425	10	1,201	120	£86	£6
Forest of Dean	204	6	620	106	£38	£4
Gloucester	213	9	509	110	£40	£5
Stroud	168	7	421	88	£30	£3
Tewkesbury	212	7	543	82	£39	£4

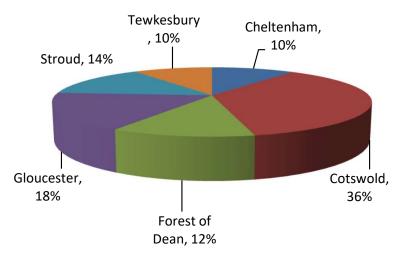
Tewkesbury - Staying visits by accommodation type

Domestic tourists	Trips	Nights	Spend
Serviced	82,300	164,000	£16,844,000
Self catering	28,000	100,000	£7,515,000
Touring caravans /tents	25,000	98,000	£3,333,000
Static vans/holiday centres	400	1,000	£79,000
Group/campus	0	0	£0
Paying guest in private homes	0	0	£0
Second homes	1,600	4,000	£228,000
Boat moorings	16,300	38,000	£2,288,000
Other	3,300	8,000	£465,000
Staying with friends and relatives	55,100	130,000	£7,754,000
Total	212,000	543,000	£38,505,000

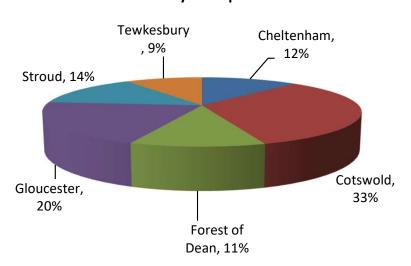
Overseas tourists	Trips	Nights	Spend
Serviced	1,800	8,000	£942,000
Self catering	100	3,000	£129,000
Touring caravans /tents	200	1,000	£51,000
Static vans/holiday centres	0	0	£0
Group/campus	0	0	£0
Paying guest in private homes	100	6,000	£295,000
Second homes	0	1,000	£35,000
Boat moorings	0	0	£0
Other	300	2,000	£153,000
Staying with friends and relatives	4,500	61,000	£1,906,000
Total	7,000	82,000	£3,511,000

Tewkesbury - Day visits in the county context





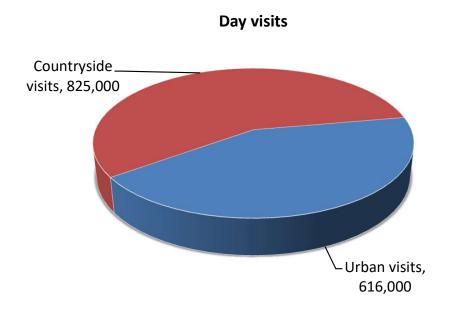
All day visit spend

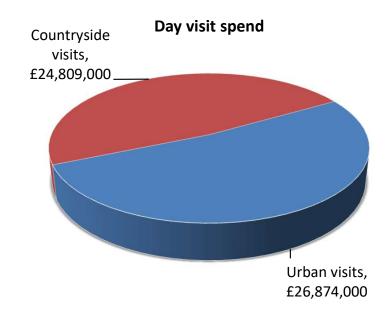


Area	Day visits	Day visit spend
Cheltenham	1.5	£64.9
Cotswold	5.4	£180.8
Forest of Dean	1.8	£63.0
Gloucester	2.6	£112.4
Stroud	2.1	£77.5
Tewkesbury	1.4	£51.7

Tewkesbury - Day visits by location

Total day visits	Total day visit spend
1,441,000	£51,683,000





Tewkesbury – Direct visitor expenditure by category



Accommodation

UK staying visitors

£16,619,000

Overseas staying visitors

£1,075,000

Totals

£17,694,000 (19%)



Shopping

• UK staying visitors £4,939,000

• Overseas staying visitors £1,032,000

• Day visitors £17,214,000

£23,185,000 (25%)



Food & drink

• UK staying visitors £8,582,000

• Overseas staying visitors £781,000

• Day visitors £23,661,000

£33,024,000 (35%)



Attractions/entertainment

• UK staying visitors £3,172,000

• Overseas staying visitors £281,000

Day visitors £5,289,000

£8,742,000 (9%)



Travel

• UK staying visitors £5,194,000

• Overseas staying visitors £342,000

• Day visitors £5,519,000

£11,055,000 (12%)

Tewkesbury – Other visitor related expenditure by category



Second Homes £44,000



Boats £660,000



Visiting friends and relatives (non-visitor spend) £2,738,000

- Spend on second homes estimates cover rates, maintenance, and replacement of furniture and fittings.
- Spend on boats estimates cover berthing charges, servicing and maintenance and upgrading of equipment.
- Additional spending is incurred by friends and relatives as a result of people coming to stay with them.

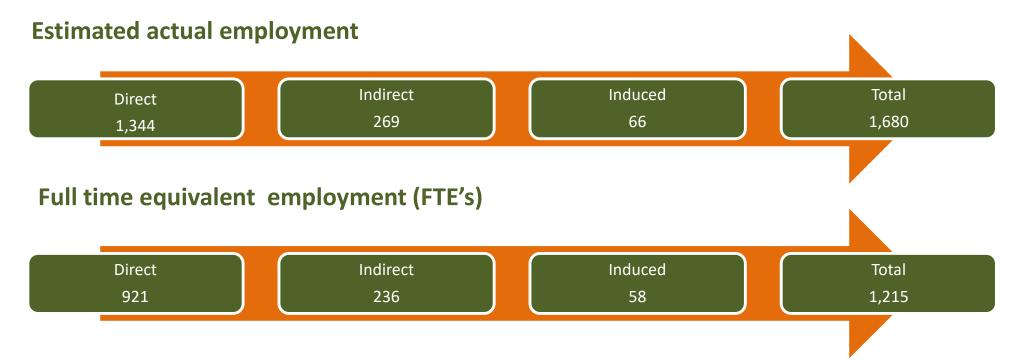
Tewkesbury – Business turnover

Turnover derived from trip expenditure	Staying visitor related	Day visitor related	Total
Accommodation	£17,882,000	£473,000	£18,355,000
Retailing	£5,911,000	£17,042,000	£22,953,000
Catering	£9,083,000	£22,951,000	£32,034,000
Attractions/entertainment	£3,606,000	£5,697,000	£9,303,000
Transport	£3,321,000	£3,311,000	£6,632,000
Arising from non trip spend	£3,442,000	£0	£3,442,000
Total Direct	£43,245,000	£49,474,000	£92,719,000

^{*}Adjustments have been made to recognise that some spending on retail and food and drink will fall within attractions or accommodation establishments. It is assumed that 40% of travel spend will take place at the origin of the trip rather than at the destination.

Total business turnover supported by tourism activity	Staying visitor related	Day visitor related	Total
Direct	£43,245,000	£49,474,000	£92,719,000
Supplier and income induced	£10,988,000	£8,653,000	£19,641,000
Total	£54,233,000	£58,127,000	£112,360,000

Tewkesbury – Tourism related employment



Direct employment in businesses in receipt of visitor expenditure (FTE's)	Staying visitor related	Day visitor related	Total
Accommodation	220	6	225
Retailing	40	115	154
Catering	94	237	331
Attractions/entertainment	48	76	125
Transport	17	17	34
Arising from non trip spend	52	0	52
Total Direct	470	451	921

Tewkesbury – Impacts of Covid-19

Staying visitor measures % change compared to 2019	Trips	Nights	Spend
UK staying visitors	-26%	-18%	-18%
Overseas staying visitors	-83%	-66%	-81%
All staying visitors	-33%	-31%	-36%

Day visitor measures % change compared to 2019	Trips	Spend
Urban day visitors	-25%	-20%
Countryside day visitors	-22%	-18%
Coastal day visitors	0%	0%
All day visitors	-23%	-19%

Business turnover change compared to 2019	Staying visitor related	Day visitor related	Total visitor related
Value lost	-£30,102,000	-£12,873,000	-£42,975,000